https://doi.org/10.47430/ujmr.2272.004



Received: 23rd September, 2022

Accepted: 19th October, 2022



Assessment of Aflatoxin Contamination in Maize and Groundnuts during Storage in Giwa Community, Kaduna State Nigeria

Abdurrazaq, M.*, Tijjani, M.B. and Atta, H.I.

Department of Microbiology, Ahmadu Bello University, Zaria, Kaduna State, Nigeria *Corresponding Author: (+2348137735151; <u>maryamabdurrazaq46@gmail.com</u>)

Abstract

Contamination of food and feed by aflatoxins has become a worldwide cause of public health concern due to its significant impact on human health and crop market value. The present study aimed to assess the aflatoxin contents of maize and groundnut from stores and warehouses in the Giwa community, Kaduna State, Nigeria. A total of ninety (90) grain samples of maize and groundnut were collected between October to December 2020 and analyzed for total aflatoxins using Enzyme-Linked Immuno Sorbent Assay (ELISA). Eightyfour 84(93.3%) of the samples had detectable aflatoxin levels (0.2-9.8ppb), while six 6(6.7%) had none. There was no significant difference (P>0.05) in the mean total aflatoxin content of the grains from stores, warehouses and household foodstuff samples. This could be attributed to agricultural practices and low temperature and humidity storage conditions, which were the same for all the stored grains. Overall, aflatoxin concentrations of the grain samples were within the acceptable limit (10ppb for maize and 15ppb for groundnut) for food safety set by NAFDAC. However, there could be further contamination during storage, particularly when temperature rises and humidity increases. Hence, improved storage conditions and monitoring of grain before sale are recommended to avoid contamination during storage and to ensure a healthy and safe food supply along the trade chain and to the consumers.

Kevwords: Aflatoxin. Maize. Groundnut. Grain stores. Warehouses. ELISA.

INTRODUCTION

For billions of people around the world, maize and groundnut are stapled crops (Eskola et al., 2020). However, in warm agricultural areas, both crops are regularly infected by aflatoxinproducing fungi (Agbetiameh et al., 2017) with subsequent contamination with aflatoxins before. during, and after harvest (Bandyopadhyay and Cotty, 2013). The main causes of mould growth and spread on food crops in many developing nations are a combination of inadequate agricultural techniques, insufficient crop drying, and damp meteorological conditions. Due to these, harvested maize, groundnuts, and other staple agricultural goods have unsafe amounts of mycotoxins, particularly aflatoxins (Agbetiameh et al., 2017; Agriopoulou et al., 2020).

Aflatoxin-containing substances have а detrimental effect on both human and animal health. They are extremely poisonous and 2012). carcinogenic (Bryden, Consuming products tainted with aflatoxin may have longterm or short-term repercussions, including fatalities (Agbetiameh et al., 2017). The two species of aspergillus that produce aflatoxin most frequently are Aspergillus flavus and Aspergillus parasiticus (Benkerroum, 2020).

When the soil moisture is below average and the temperature is high during grain loading, the amount of Aspergillus spores in the air causing pre-harvest increases, aflatoxin contamination of maize. These spores spread to crops through insect-damaged areas (Ubwa et al., 2012). When grains are incorrectly handled during the drying and storage processes, i.e. under favourable humidity and temperature postharvest circumstances, aflatoxin contamination can develop (Ubwa et al., 2012). According to ICRISAT (2018), local farmers typically cultivate maize and groundnuts under rain-fed circumstances with insufficient reduce aflatoxin preventive controls to contamination. As a result, eating groundnuts and maize could expose many people in Nigeria to aflatoxin (Atanda et al., 2013; Keta et al., 2019). Numerous studies across Africa. especially Nigeria, have shown levels of toxins in foods and other agricultural products that are significantly higher than those permitted limits established by national and international regulatory agencies (Makun et al., 2010; Ubwa et al., 2012; Jimoh and Kolapo, 2014; Sule et al., 2015; Chauhan et al., 2016; Kachapulul et al., 2017; Keta et al., 2019). As a result, the problems with food safety brought on by

UJMR, Vol. 7 No. 2, December, 2022, pp.

mycotoxin contamination in Nigerian consumer agricultural goods must be addressed.

Assessing mycotoxin contamination of grains from whole suppliers would give insight into the foodstuff contamination level at the start of the food chain supply. This study aimed to assess the aflatoxin contents of maize and groundnut from stores and warehouses in the Giwa community, Kaduna State, Nigeria, using Enzyme-Linked Immuno Sorbent Assay (ELISA).

MATERIALS AND METHODS

Study Area

Giwa local Government area lies between longitude 11.25 °N, latitude 7.47°E and about

E-ISSN: 2814 – 1822; P-ISSN: 2616 – 0668

640m above sea level. Giwa is a large food crop growing and trading community with most of its residents being agriprenuers. Maize, beans, soya bean, groundnut and sorghum (especially with maize) on a large scale are the common grains cultivated by the resident of the community. Grain storage facilities include small stores and moderate and big warehouses in which they keep their foodstuffs, most of which are located in the market. They also keep some of the foodstuffs at home in a dedicated room. Large numbers of storage facilities are similar, made up of mud with no windows. The map of Giwa L.G.A is presented in Figure 1.

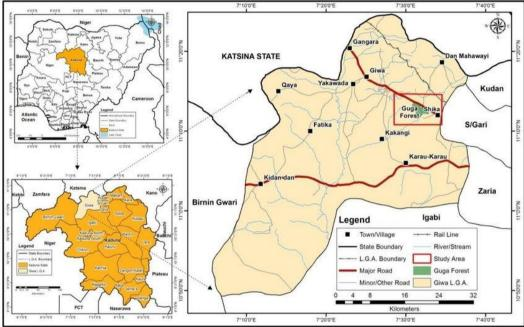


Figure 1: Map of the Study Area: Giwa, Kaduna State, Nigeria (KADGIS, 2020)

Sample Collection

Samples were collected from warehouses in the market and from stores at home. A total of ninety (90) grain samples (45 maize and 45 groundnuts) were collected for the study. Sampling units were; maize store in a residential building, groundnut store in a residential building, maize warehouse, groundnut warehouse, and maize and groundnut for household consumption (stored in the kitchen). Six (6) grain samples of maize and groundnut were collected from stores and warehouses, and six (three maize and three groundnuts) samples were from household foodstuff. The sampling was done three times at an interval of one month on 22nd October. 19th November and 21st December 2020.

Meteorological data collection

Meteorological data of the studied area over the studied period (October to December) was collected from Meteorological Unit, Department of Soil Science, Institute of Agricultural Research, Ahmadu Bello University Zaria. The data include temperature (T), relative humidity (RH), and rainfall.

Total Aflatoxin Extraction

The analysis was carried out by processing 30 samples at a time. Ten grams (10g) of grain samples were ground to powder using a miller (model-HGB2WTG4). Two grams (2g) were weighed and poured into an extraction bottle. Ten millilitres (10ml) of 70% methanol was added and mixed on a rotary shaker at 2000rpm for 10minute. The sample mixture was filtered, and 100µl of the filtrate was diluted using 600µl of distilled water and set for ELISA.

Total Aflatoxin Quantification using ELISA

Wells were placed on a micro well plate, 50µl of enzyme-antibody conjugate was measured using micro pipette and dispensed in each well.

UJMR, Vol. 7 No. 2, December, 2022, pp.

Another aliquot of 50µl of each of the sample (diluted filtrate) and the standard were added into appropriate test wells, then 50µl of antibody was dispensed into each test well, the plate was shaken gently to mix the content and allowed to incubate at room temperature for 30 minutes. The contents of the wells were discarded and washed by filling with distilled water and discarding it five times. Following the last wash, the absorbent paper towel was placed on the flat surface of the test wells and tapped to remove the last of the wash solution. Hundred microlitre (100µl) of the substrate was measured and dispensed into test well, the plate was shaken gently and incubated at room temperature for 10 minute. Aliguot of 100µl of stop solution was measured and dispensed into each test well and shaken gently. The absorbance was read using an ELISA reader (spectrophotometer, STAT FAX 303/PLUS) at 450 nm, and the aflatoxin concentration automaticallv generated (RIDASCREEN* Aflatoxin Total ELISA kits user guide, 2019).

Statistical Analysis

One-way ANOVA was used to compare the mean (six concentrations for samples from stores and warehouses and three concentrations for samples from household foodstuff) total aflatoxin concentrations in stored grains among

E-ISSN: 2814 – 1822; P-ISSN: 2616 – 0668

the sampling sites, using Science Analytical Software (SAS-JP Pro 14). The mean total aflatoxin contents of the grains were presented in the form of multiple bar chat, with error bars representing the standard deviation from the mean. The p-value for each month was presented on the graph.

RESULTS

Description of Sampling Sites

The warehouses shown in Plate I are typical of size 4m x 5m x 3m. They have small vents near the roof, which serve as a source of ventilation. The grains are customarily arranged to lean against the walls from all sides, closing on towards the door. A typical warehouse can be filled to more than 80% of the floor surface but is not stacked to the roof to allow for ventilation. The warehouses used were all built and put to use together. They have been in use for up to thirty years. The stores at home are typical of size 3m x 3m x 2.5m with similar ventilating holes as the market warehouses. They have been in use for a long time, usually the house's age. The duration of use is typically thirty years. The stored grains were harvested product of the year, and were within three and five weeks of storage for maize and groundnut respectively.



Plate I: Stored grains in warehouses in the study area (Right: groundnut warehouse; left: maize warehouse)

Mean Total Aflatoxin Concentration of Grains Stored in Warehouses and Homes of Farmers Figures 2 and 3 represent the mean total aflatoxin concentration of maize and groundnut grain samples. Out of the ninety (90) grain samples analyzed, 84 (93.33%) had detectable aflatoxin levels (0.2-9.8ppb), while 6 (6.67%) had none.

UMYU Journal of Microbiology Research

UJMR, Vol. 7 No. 2, December, 2022, pp. 24 - 29 One-way Analysis of Variance (ANOVA) showed that there was no significant difference (p>0.05) in the means of total aflatoxin level among the samples collected from different E-ISSN: 2814 - 1822; P-ISSN: 2616 - 0668

units at each sampling period for both maize and groundnut. Wider error bars were observed, signifying that data sets were scattered around the mean.

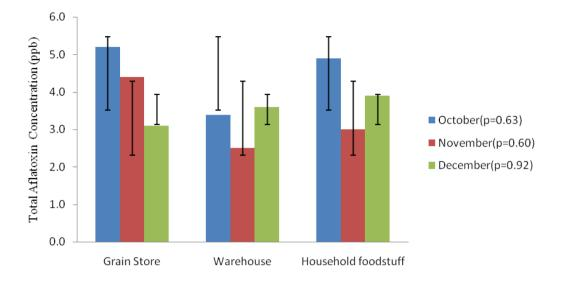


Figure 2: Mean Aflatoxin Concentration (ppb) of Maize Samples Collected from Store and Warehouse in Giwa

Climatic conditions at the months of sampling: October: T°C (18 \pm 8 - 32 \pm 2), RH% (44 \pm 16 - 92 \pm 11), Rainfall mm (3 \pm 8) November: T°C (17 \pm 1 - 32 \pm 1), RH% (24 \pm 4 - 65 \pm 1), Rainfall mm (0 \pm 0) December: T°C (16 \pm 1 - 33 \pm 2), RH% (18 \pm 4 - 51 \pm 6), Rainfall mm (0 \pm 0) *Values are presented in mean \pm standard deviation.

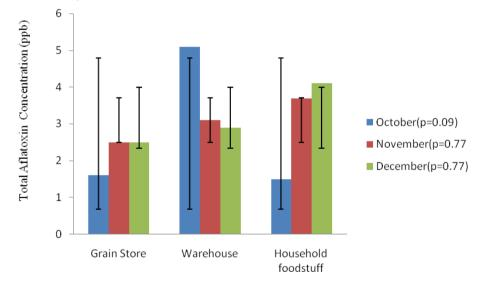


Figure 3: Mean Aflatoxin Concentration (ppb) of Groundnut Samples Collected from Store and Warehouse in Giwa

This figure has the same footnote as figure3

DISCUSSION

It was observed that the levels of total aflatoxin in the stored grains were within the permissible limits (10ppb for maize and 15ppb for groundnut) specified by the NAFDAC (Anhwange and Adie, 2020). Non-occurrence of drought in the year during crop cultivation,

deficient rainfall during harvesting, very lowtemperature range and reduction in relative humidity through the sampling time could be the reason for the low aflatoxin content of the stored foodstuffs (Strelec *et al.*, 2010; Benkerroum, 2020).

UMYU Journal of Microbiology Research

UJMR, Vol. 7 No. 2, December, 2022, pp. 24 - 29 The freshness of the grains, i.e., grains were freshly stored within three and five weeks of storage for maize and groundnut, respectively, could also be the reason for low aflatoxin contamination of the stored foodstuffs. Moreover, there was no significant difference (P>0.05) in the mean total aflatoxin content of the grains in store, warehouse and household foodstuffs. These could be attributed to the community's farmers' cultivation, harvest and storage procedures, which might be similar (Strelec *et al.*, 2010).

Mould contamination would undoubtedly increase when there is high humidity and temperature, leading to the total aflatoxin raise above the permissible limit. Hocking (2007) reported that if both temperature (20- 38° C) and moisture (16-24%) are favourable for *Aspergillus flavus*, aflatoxin can be produced within 48 hours.

The inconsistent increase and decrease in the aflatoxin content of the grains through the three months sampling period and the wider error bars observed might be due to the nature of the aflatoxin contamination of the grains. Aflatoxin contamination is not uniform on grain kernels, so the whole aflatoxin content from a sample could be from one or two contaminated kernel(s) (Udomkun *et al.*, 2017). As such, the differences observed in this study do not signify further or reduced contamination of the grains. This could be the reason why broader ranges of permissible limits were given by regulatory bodies around the globe (Eskola *et al.*, 2020; CAC42, 2021).

Similar to this study is that of Williams et al. (2015), who reported mean total aflatoxin content of $3.20 \pm 0.12 \, \mu g/kg$ in maize samples with non-detectable levels in groundnut samples; they attributed the low level of contamination to the freshness status of the grain. It could also be attributed to climatic conditions that prevailed in the region where grain was cultivated and improved the agricultural practices by the farmer(s) who grow the grains (Benkerroum, 2020). In addition, Agbetiameh et al. (2017) reported that over 15% of maize and 11% of groundnut samples in Ghana exceeded the aflatoxin limit sets by the Ghana standard authority. This is similar to this study's finding, where a low aflatoxin level was contained in maize and

REFERENCES

Agbetiameh, D., Ortega-Beltran, A., Awuah, R. T., Atehnkeng, J., Cotty, P. J., and Bandyopadhyay, R. (2017). Prevalence of aflatoxin contamination in maize and groundnut in Ghana: Population structure, distribution, and toxigenicity of the causal agents. *Plant Disease*, *UMYU Journal of Microbiology Research*

E-ISSN: 2814 – 1822; P-ISSN: 2616 – 0668

groundnut. The reason for this could be as mentioned above.

However, in Kaduna State of Nigeria, Sule et al. (2015) study revealed higher aflatoxin contamination levels in maize and maize products (mean aflatoxin level of 177ppb and 102ppb in old and new maize grains) with over 80% having aflatoxin contamination above the permissible limit of 10ppb. This is far above the level observed in this study, which could be attributed to climatic conditions during the cultivation period (Benkerroum, 2020). In Ethiopia, Chauhan et al., (2016) reported aflatoxin contamination of >50ppb in 53% of maize/maize products, with the remaining samples being contaminated beyond the permissible limit. This is also far above the amount found in this study, the reason for this could also be as mentioned above.

CONCLUSION

Eighty-four 84(93.33%) of the analyzed grain samples had detectable aflatoxin levels (0.2-9.8ppb), while six 6(6.67%) had none. According to NAFDAC, the aflatoxin content of the grains was within the permissible limit of 10ppb (for maize) and 15ppb (for groundnut). One-way Analysis of Variance (ANOVA) reveals no significant difference (p>0.05) in the mean total aflatoxin contamination among the grain samples in grain stores, warehouses and household foodstuffs through the sampling period.

Recommendations

Educating farmers and grain tradesmen about the possible presence of mycotoxin especially aflatoxin and its associated health risk, as well preventive measures to mycotoxins as. contamination of grains will reduce its occurrences. this can be achieved bv enlightening the community by relevant stakeholders in Public Health and Agriculture.

Acknowledgement

Our deep appreciation goes to the farmers whose storage facilities were used in the study, and also to Mr Emmanuel Ndams N. and Mallam Sabiu Shitu whose efforts facilitated my use of the ELISA Facility at National Agency for Food and Drug Administration and Control (NAFDAC), Kaduna Area Office, Nigeria.

102(4):764-772.

https://doi.org/10.1094/PDIS-05-17-0749-RE

Agriopoulou, S., Stamatelopoulou, E. and Varzakas, T. (2020). Advances in Occurrence, Importance and Mycotoxin Control Strategies: Prevention and Detoxification in Foods. Foods, www.ujmr.umyu.edu.ng UJMR, Vol. 7 No. 2, December, 2022, pp. 9(137):1-48. https://doi.org/10.3390/foods9020137

- Anhwange and Adie (2020). Assessment of Aflatoxin B1 Content of some Local Rice Cultivars in Kaduna State-Nigeria. *Nigerian Journal of Mycotoxicology*, **20:**67-75.
- Bandyopadhyay, R., and Cotty, P. J. (2013). Biological controls for aflatoxin reduction. Pages 44-45 in: Aflatoxins: Finding Solutions for Improved Food Safety. L. Unnevehr and D. Grace, eds. IFPRI, Washington, DC
- Bawa, S. T., Asemave, K. and Igbum G. O. (2012). Preliminary screening of aflatoxin level in maize (*Zea mays* L.) in some selected markets in Benue State, Nigeria. *African Journal of Pure and Applied Chemistry*, **6**(14):159-163.
- Benkerroum, N. (2020). Chronic and Acute Toxicities of Aflatoxins: Mechanisms of Action. International Journal of Environmental Research Public Health, 17:423-463.

https://doi.org/10.3390/ijerph17020423

- Bryden, W. L. (2012). Mycotoxin contamination of the feed supply chain: Implications for animal productivity and feed security. Animal Feed Science and Technology. 173:134-158. https://doi.org/10.1016/j.anifeedsci.20 11.12.014
- CAC42 (2019). Codex Alimentarius International Food Standards. <u>https://www.fao.org/fao-who-</u> <u>codexalimentarius/news-and-event/</u>.... Accessed on 10th January, 2022.
- Chauhan, M. N., Alemayehu, P. W., and Minota T. (2016). Fungal Infection and Aflatoxin Contamination in Maize collected from Gedeo Zone Ethiopia. Springer plus, 5:753-759. https://doi.org/10.1186/s40064-016-
- 2485-x Eskola, M., Kos, G., Christopher, T. Elliott, J. H. Mayar, S. and Krska, R. (2020). Worldwide Contamination of Food-Crops with Mycotoxins: Validity of the Widely Cited 'FAO Estimate' of 25%, Critical Reviews in Food Science and Nutrition, **60** (16):2773-2789. <u>https://doi.org/10.1080/10408398.2019.</u> 1658570
- Hocking, D. A. (2007). Food Microbiology: Fundamentals and Frontiers, 3rd Edition. ASM Press, Washington, D. C. pp. 25.
- International Crops Research Institute for Semi-Arid Tropics (ICRISAT) (2018). Aflatoxin Nigerian Groundnut; Continuous threat to health, Agriculture and Foreign UMYU Journal of Microbiology Research

E-ISSN: 2814 – 1822; P-ISSN: 2616 – 0668

Trade. Mycotoxicology Society of Nigeria. Brief Policy 38.

- Jimoh, K. O., and Kolapo, A. L. (2008). Mycoflora and aflatoxin production in market samples of some selected Nigerian foodstuffs. *Research Journal of Microbiology*, 3:169-174. <u>https://doi.org/10.3923/jm.2008.169.17</u> <u>4</u>
- Kachapulula, P. W., Akello, J., Bandyopadhyay, R. and Cotty, P. J. (2017). Aflatoxin contamination of groundnut and maize in Zambia: observed and potential concentrations. *Journal of applied microbiology*. **122**:1471-1482. https://doi.org/10.1111/jam.13448
- KADGIS (2020). KADGIS-Kaduna-State-2020-Giwa local Government Area. Retrieved on 20th July, 2021 from <u>www.research</u> gate.net.
- Keta, J. N., Aliero, A. A., Shehu, K., Suberu, H.
 A., Mohammed, N. K. and Abdulkadir, B.
 (2019). Incidence of Fungal Flora and Aflatoxin Content of Millet and Maize Cereal Grains Sold in Guinea Savanna Zones of Kebbi State. Science World Journal, 2(14):12-15.
- Makun, H. A., Anjorin, S. T., Moronfoye, B. *et al.* (2010). Fungal and aflatoxin contamination of some human food commodities in Nigeria. *African Journal of Food Science*, 4(4):127-135.
- Strelec, I., Jurkovic Z., Jurkovic, V. *et al.* (2010). Influence of Temperature and Relative Humidity on Grain Moisture, Germination and Vigour of Three Wheat Cultivars during One Year Storage. *POLJOPRIVREDA*, **16**(2):20-24.
- Sule, E. I., Orukotan, A., Ado, A. and Adewumi, A. A. J. (2015). Total aflatoxin level and fungi contamination of maize and maize products. *African Journal of Food Science and Technology*, **6**(8):229-233.
- Udomkun, P., Mutegi, C., Wossen, T., Atehnkeng, J., Leon, N. N., Njukwe, E. Vanlauwe, B. and Bandyopadhyay, R. (2018). Occurrence of aflatoxin in agricultural produce from local markets in Burundi and Eastern Democratic Republic of Congo. *Food Science and Nutrition*, 2:1-13. https://doi.org/10.1002/fsn3.787
- Williams, I. O., Ugbaje, S. A., Igile, G. O. et al., (2015). Occurrence of Aflatoxin in Some Food Commodities Commonly Consumed in Nigeria Journal of Food Research, 4(5):81-88. https://doi.org/10.5539/jfr.y4n5p81